

SUBMINIATURE SOLID STATE LAMP

AM27SGC08 SUPER BRIGHT GREEN

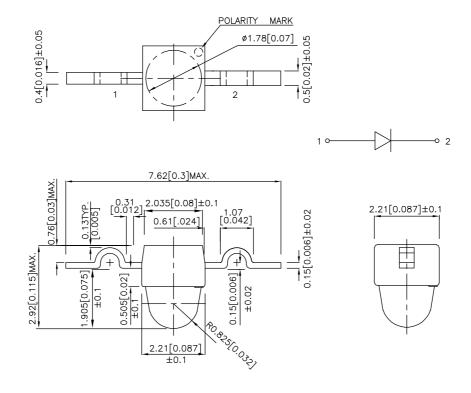
Features

- •SUBMINIATURE PACKAGE.
- •WIDE VIEWING ANGLE.
- •YOKE LEAD.
- •LONG LIFE-SOLID STATE RELIABILITY.
- •LOW PACKAGE PROFILE.
- •PACKAGE: 1000PCS/REEL.
- •RoHS COMPLIANT.

Description

The Super Bright Green source color devices are made with Gallium Phosphide Green Light Emitting Diode.

Package Dimensions



- 1. All dimensions are in millimeters (inches).
- 2. Tolerance is $\pm 0.25 (0.01")$ unless otherwise noted.
- 3. Lead spacing is measured where the lead emerge from the package.4. Specifications are subject to change without notice.

SPEC NO: DSAC1564 APPROVED: J. Lu

REV NO: V.2 CHECKED: Allen Liu DATE: MAR/09/2005 DRAWN: S.H.CHEN PAGE: 1 OF 4 ERP:1202000349

Kingbright

Selection Guide

Part No.	Dice	Dice Lens Type		cd) mA	Viewing Angle
			Min.	Тур.	201/2
AM27SGC08	SUPER BRIGHT GREEN (GaP)	WATER CLEAR	36	80	20°

Note

Electrical / Optical Characteristics at TA=25°C

Symbol	Parameter	Device	Тур.	Max.	Units	Test Conditions
λpeak	Peak Wavelength	Super Bright Green	565		nm	IF=20mA
λD	Dominant Wavelength	Super Bright Green	568		nm	IF=20mA
Δλ1/2	Spectral Line Half-width	Super Bright Green	30		nm	IF=20mA
С	Capacitance	Super Bright Green	15		pF	VF=0V;f=1MHz
VF	Forward Voltage	Super Bright Green	2.2	2.5	V	IF=20mA
İR	Reverse Current	Super Bright Green		10	uA	VR = 5V

Absolute Maximum Ratings at TA=25°C

Parameter	Super Bright Green	Units	
Power dissipation	105	mW	
DC Forward Current	25	mA	
Peak Forward Current [1]	140	mA	
Reverse Voltage	5	V	
Operating/Storage Temperature	erating/Storage Temperature -40°C To +85°C		

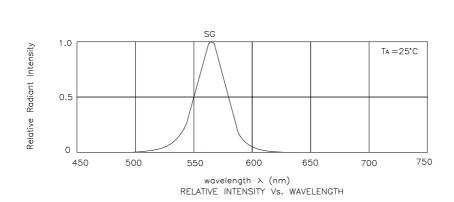
Note:

SPEC NO: DSAC1564 REV NO: V.2 DATE: MAR/09/2005 PAGE: 2 OF 4 APPROVED: J. Lu CHECKED: Allen Liu DRAWN: S.H.CHEN ERP:1202000349

 $^{1.\,\}theta1/2$ is the angle from optical centerline where the luminous intensity is 1/2 the optical centerline value.

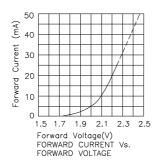
^{1. 1/10} Duty Cycle, 0.1ms Pulse Width.

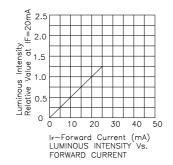
Kingbright

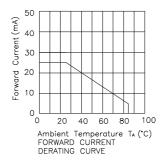


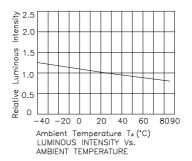
Super Bright Green

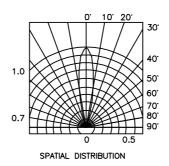
AM27SGC08









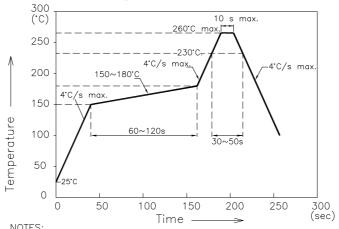


SPEC NO: DSAC1564 REV NO: V.2 DATE: MAR/09/2005 PAGE: 3 OF 4 APPROVED: J. Lu CHECKED: Allen Liu DRAWN: S.H.CHEN ERP:1202000349

Kingbright

AM27SGC08



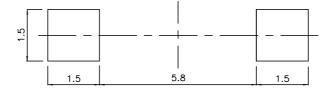


- NOTES:

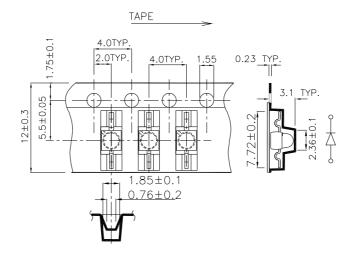
 1.We recommend the reflow temperature 245°C(±5°C).The maximum soldering temperature should be limited to 260°C.

 2.Don't cause stress to the epoxy resin while it is exposed to high temperature.
 - 3. Number of reflow process shall be 2 times or less.

Recommended Soldering Pattern (Units: mm)



Tape Specifications (Units: mm)



Remarks:

If there is sorting requirement (eg. forward voltage, luminous intensity or wavelength), the condition as follows:

- 1. Wavelength: +/-1nm (Test condition is based on the sorting standard).
- 2.Luminous intensity: +/-15% (Test condition is based on the sorting standard).
- 3. Forward voltage: +/-0.1V (Test condition is based on the sorting standard).

SPEC NO: DSAC1564 REV NO: V.2 DATE: MAR/09/2005 PAGE: 4 OF 4 APPROVED: J. Lu CHECKED: Allen Liu DRAWN: S.H.CHEN ERP:1202000349